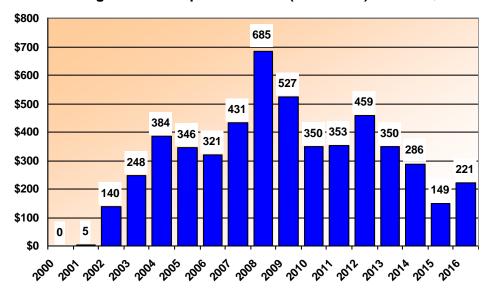
## **U.S. AGRICULTURAL EXPORTS TO CUBA**

- Cuba has a population of 11 million people about twice of that in Minnesota.
- U.S. agricultural exports to Cuba totaled \$221 million in 2016, up 48% from \$149 million in 2015.
- Cuba ranked No. 54 in country markets for U.S. agricultural exports in 2016, with a 0.16% market-share of the U.S. total ag exports.
- In 2016, poultry meat (broilers and turkey) was the leading U.S. agricultural exports to Cuba

   with a market share of 49%, followed by soybeans and products at 30%, and corn at 18%.

U.S. Agricultural Exports to Cuba (2000-2016) - Million \$

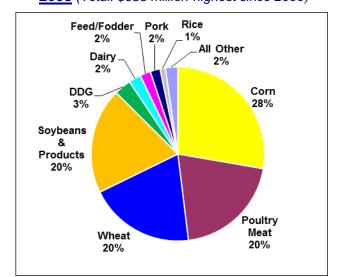


U.S. Ag Exports to Cuba: Country Market Ranking

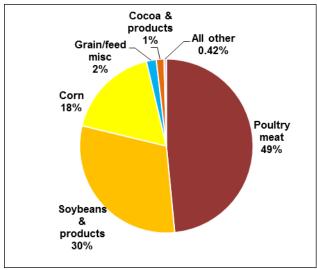
, market itariking
Cuba's Ranking
180
135
50
35
27
27
32
38
28
31
44
48
42
51
52
63
54

## U.S. Agricultural Exports to Cuba by Commodity – 2008 & 2016 Comparison

2008 (Total: \$685 million-highest since 2000)



**2016** (Total: \$221 million)



Source: USDA, MDA



In accordance with the Americans with Disabilities Act, this information is available in alternative forms of communication upon request by calling 651/201-6000. TTY users can call the Minnesota Relay Service at 711. The MDA is an equal opportunity employer and provider.